


GGW85G



Main Features		
Frequency	Hz	50
Voltage	V	400/230
Power factor	cos ф	0.8
Phase		3
Fuel		Natural Gas



Power Rating		
Emergency Standby Power ESP	kVA	85
Emergency Standby Power ESP	kW	68



Designed to the following standards:

Ratings definition according to standard ISO8528 1:2005 normative 1000mbar, 25°C, 30% relative humidity.

ESP - Emergency Standby Power:


It is the maximum power available during a variable electrical power sequence, under the stated operating conditions, for which a generating set is capable of delivering in the event of a utility power outage or under test conditions for up to 200 h of operation per year with the maintenance intervals and procedures being carried out as prescribed by the manufacturers. The permissible average power output over 24 h of operation shall not exceed 70 % of the ESP.

<u>din</u> ♥	BS 5514 and 6271
SÆ.	SAE J1349
NFPA'	NFPA 37, 70, 99, 110
nec f	NEC 700, 701, 702, 708
ISO	ISO 3046, 7637, 8528, 9001
rema	NEMA ICS10, MG1, 250, ICS6, AB1
ANSI American Strate de Service	ANSI C62.41





Engine specifications		
Engine Brand		Generac
Nr. of cylinder and disposition		4 in line
Displacement	cm³	4450
Bore	mm	114.3
Stroke	mm	107.95
Compression Ratio		9.1:1
Aspiration		Turbocharged
Operating Speed-Nominal	rpm	1500
Frequency Regulation (steady state)	% (+/-)	1
Fuel		Natural Gas
Ignition		Electronic
Fuel consumption 75% ESP	kg/hr	14.1
Fuel consumption 100% ESP	kg/hr	17.9
Operating Fuel Pressure	kPa	1.7-3.5
Engine cooling system		Water
Cooling fan	Туре	Mechanical
Coolant capacity	I	14.5
Electric circuit	V	12



Alternator Specifications	
Alternator	Mecc Alte
Model	ECP 32-2L/4 C
Poles	4
Class	н
Туре	Brushless
Standard AVR	DSR
Voltage tolerance	% 1
IP protection	23
Voltage regulation system	Electronic



Fuel Consumption Rates		
Fuel type		Natural Gas
Fuel consumption 25% ESP	sm³/hr	8.8
Fuel consumption 50% ESP	sm³/hr	14.0
Fuel consumption 75% ESP	sm³/hr	19.3
Fuel consumption 100% ESP	sm³/hr	24.5
Refence gas with density of 0.73 kg/smc and HHV=37.6 MJ/smc		



STANDARD FEATURES

ENGINE SYSTEM

- Oil Drain Extension
- Heavy Duty Air Cleaner
- Fan Guard
- · Stainless Steel Flexible Exhaust Connection
- · Factory-Filled Oil And Coolant

Fuel System

- Primary And Secondary Fuel Shutoff
- Flanged Fuel Line Connection DN32 PN6
- · Electronic pressure regualtor with automatic Air-Fuel ratio control
- · Stoichiometric combustion (rich-burn) with engine exhaust lambda-sensor

- Cooling System
 Close Coolant Recovery System
- UV/Ozone resistant hoses
- Factory Installed Radiator
- 50/50 Ethylene Glycol Antifreeze
- · Radiator Drain Extension

Electrical System

- Battery Charging Alternator
- Battery Cables
- Battery Tray
- **Rubber-Booted Engine Electrical Connections**
- Solenoid Activated Starter Motor
- Ignition coils rack-mounted
- · GENERAC Electronic fuel ignition (EFI) module

ALTERNATOR SYSTEM

- · Class H Insulation Material
- 2/3 Pitch
- · Skewed Stator
- · Auxiliary Winding Excitation System
- Sealed Bearing
- · Amortisseur Widing
- · Full-Load Capacity Alternator

GENERATOR SET

- · Internal Genset Vibration Isolation
- Wrapped Exhaust Piping (Enclosed Only)
- · Bottom (floor) power cable outlet
- Exhaust silencer Mounted in the Discharge Hood (Enclosed Sets)

ENCLOSURE (if selected)

- High-Performance Sound Absorbing Material
- Gasketed Doors
- **Galvanized Sheet Metal Construction**
- Upward Facing Discharge Hood (exhaust)
- Steel Hinges











CONTROL SYSTEM

Power Zone® Pro Controller

Advanced integrated gen-set control platform that includes al drives and functions to manage the gas gen-set and perform an optimal combustion of the fuel, while maximizing performance.

Program Functions

- NFPA 110 Level 1 Compliant
- Engine Protective Functions
- Alternator Protective Functions
- · Digital Engine Governor Control
- Programmable Inputs and Outputs
- Remote Display Capability
- Remote Communication via Modbus® RTU, Modbus TCP/IP, and Ethernet 10/100
- Alarm and Event Logging with Real Time Stamping
- Expandable Analog and Digital Inputs and Outputs
- Remote Wireless Software Update Capable
- BMS, and Remote Telemetry
- · Built-In Programmable Logic Eliminates the Need for External Controllers Under Most Conditions
- Programmable I/O Channel Properties
- Built-In Diagnostics

- Alarms and Warning
 High/Low Oil Pressure
- High/Low Coolant Level
- High/Low Coolant Temperature
- Sender/Sensor Failure
- · High/Low Oil Temperature
- Over Total kW
- · Over/Under Speed
- Over/Under Voltage
- Over/Under Frequency
- Over Current
- High/Low Battery Voltage
- **Battery Charger Current**
- Phase to Phase and Phase to Neutral Short Circuits (I2T Algorithm)

4.3 Inch Color Touch Screen Display

- · Resistive Color Touch Screen
- Easily Identifiable Icons
- · Multi-Lingual
- · On Screen Editable Parameters
- **Key Function Monitoring**
- Three Phase Voltage, Amperage, kW, kVA, and kVAr
- Frequency
- Engine Speed
- **Engine Coolant Temperature**
- Engine Oil Pressure
- **Engine Oil Temperature**
- · Battery Voltage
- Hourmeter
- Warning and Alarm Indication
- Diagnostics
- Maintenance Events/Information

Other Protections

- · Circuit Breaker (III poles)
- · Emergency stop button



Installation data		
Total air flow	m³/min	121.80
Exhaust gas flow	m³/min	10.3
Exhaust gas temperature	°C	740
Max exhaust backpressure	mbar	100

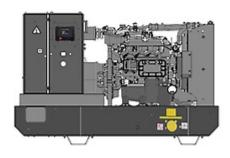




Electrical Data		
Battery capacity	Ah	100
Nominal current	Α	NaN
Max current	Α	126.26
Circuit breaker	А	125

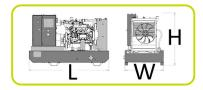


OPEN VERSION



Dimensional data

Length	(L) mm	2270
Width	(W) mm	1100
Height	(H) mm	1490
Weight	kg	994

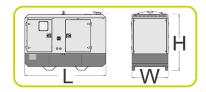


CANOPY VERSION



Dimensional data Canopy Version

Length	(L) mm	2760
Width	(W) mm	1130
Height	(H) mm	1810
Weight	kg	1349



Noise Level

Guaranteed noise level (LWA)	dB(A)	96
Noise pressure level @ 1 m	dB(A)	78
Noise pressure level @ 7 m	dB(A)	67

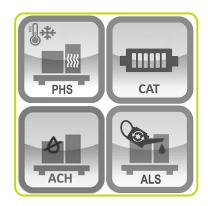


OPTIONAL FEATURES

To be ordered with equipment (when necessary)

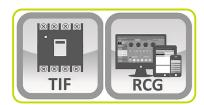
GENSET EQUIPMENT

Coolant Pre-Heating System (convection type)	PHS
3-Way catalytic muffler	CAT
Upsized Alternator	UAL
Alternator anti-condensation heater	ACH
Permanent Magnet Generator on alternator	PMG
Genset Metal Nameplate	GMN
Without Batteries	WBAT
Automatic Lube Oil Top Up System with lube oil tank	ALS
Different Canopy Colour	DCC



CONTROL PANEL

Four poles circuit breaker	TIF
Auxiliary Contact for remote signalization	TLP
Remote Connection kit with Antenna	RCG



Accessories Items available as accessory equipment : ATS - Automatic Transfer Switch ATS

